Reinforcement Learning for Robotics

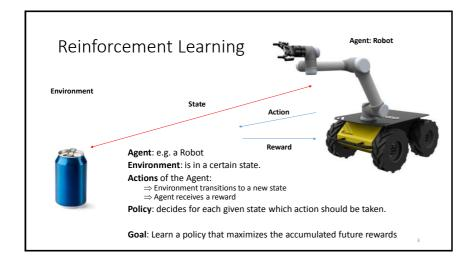
Erwin M. Bakker LIACS Media Lab

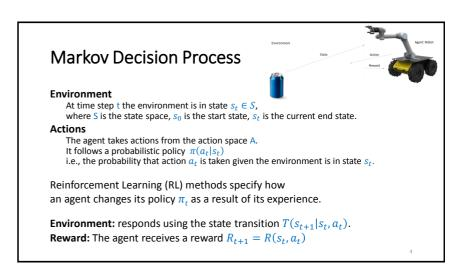
Reinforcement Learning

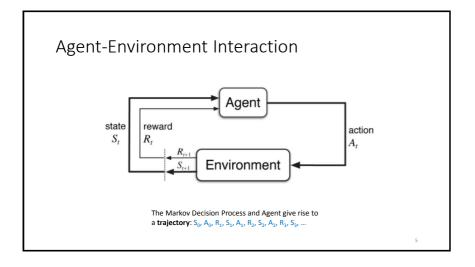
François Chollet, Deep Learning with Python, 2nd Edition. Manning, 2021.

R. Atienza, Advanced Deep Learning with Keras: Apply deep learning techniques, autoencoders, GANs, variational autoencoders, deep reinforcement learning, policy gradients, and more, 2018.

R.S. Sutton, A.G. Barto, Reinforcement Learning: An Introduction (Adaptive Computation and Machine Learning series) 2nd Edition, 2018







Markov Decision Process (MDP)



Environment at time t in state $s_t \in S$.

Action: $-a_t$ following $\pi(a_t|s_t)$

Result: - Environment state transition $T(s_{t+1}|s_t, a_t)$.

- Agent's reward $R_{t+1} = R(s_t, a_t)$

Note:

- T and R may or may not be known to the agent.
- Future rewards can be discounted by γ^k , where $\gamma \in [0,1]$, and k a future time step.
- Process can have episodes: then a horizon H is used, with T the number of time steps to complete one episode from s_0 to s_t .

Reinforcement Learning (RL) Environment • Can be fully or Partially Observable (=> POMDP) Note: • The decision process sometimes takes past observations into account. • Obeying the Markov-property: all information should be maintained in the current state. Our robot agent: • State can be a camera estimate of the 3D position of the soda can with respect to the gripper. • Reward • +1, if the robot gets closer to the soda can.

· -1, if the robot gets farther away from the soda can.

. +100 when it successfully picks up the soda can.

Markov Decision Process (MDP) Framework

Time

• can be abstract, stages

Actions

- low-level: voltages applied to a motor in a robot arm, ...
- high level: grab lunch, grab can, recharge, ...
- abstract internal actions

Environment and States

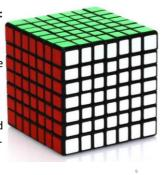
- low-level: sensor readings, ...
- high level: symbolic descriptions of objects, ...
- past sensations, subjective, etc.

Markov Decision Process (MDP) Framework

Boundary between Environment and Agent:

- motors, links, and sensors part of environment
- Represents the limit of the agent's absolute control, not of it's knowledge

Note: An Agent may know everything about how it's environment works, but still it would be a challenging reinforcement learning task.



Example I: Pick and Place Robot

Task: control the motion of a robot arm in a repetitive pick and place task.

Goal: fast and smooth movements

Agent:

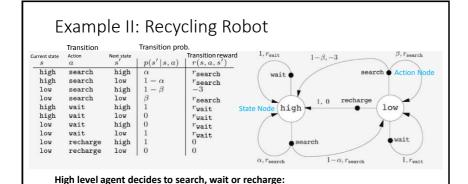
- · Direct low level control of motors
- · Low-latency information of position and velocities of mechanical links

Actions

- Voltage applied to each motor at each joint
- · Readings of joint angles and velocities

Reward

- +1 for each object that is picked and placed
- Small negative reward as function of the jerkiness of the motion (per moment).



• Action set: state low -> {search, wait, recharge}; state high -> {search, wait}

Environment responds with state s' and reward r(s,a,s')

• Two charge levels: high, low

Goals and Rewards

- Agent receives after each time step t a reward R_{t+1}
- Goal is to maximize the total amount of received rewards.

The maximization of the expected value of the cumulative sum of a received scalar signal (called reward).

More formally (but still a simplification):

Sequence of rewards after time step t: R_{t+1} , R_{t+2} , R_{t+3} , ...

T final time step, sum of rewards $G_t = R_{t+1} + R_{t+2} + R_{t+3} + ... + R_T$

Reinforcement Learning (RL)

Goal:

• Maximize the expected discounted return:

$$G_t = R_{t+1} + \gamma R_{t+2} + \gamma^2 R_{T+3} + \dots = \sum_{k=0}^{\infty} \gamma^k R_{t+k+1}, \qquad \gamma \in [0,1]$$

Note:

• $\gamma \in [0,1]$ the discount rate.

• $\gamma = 0$, if only the immediate reward matters

• $\gamma = 1$, if future rewards weigh the same as the immediate reward

Reinforcement Learning (RL)

Goal:

• Maximize the expected discounted return:

$$G_t = R_{t+1} + \gamma R_{t+2} + \gamma^2 R_{T+3} + \dots = \sum_{k=0}^{\infty} \gamma^k R_{t+k+1}, \qquad \gamma \in [0,1]$$

Note

$$\begin{split} G_t &= R_{t+1} + \gamma R_{t+2} + \gamma^2 R_{T+3} + \cdots \\ &= R_{t+1} + \gamma (R_{t+2} + \gamma R_{t+3} + \gamma^2 R_{T+4} + \cdots) \\ &= R_{t+1} + \gamma G_{t+1} \end{split}$$

Example III: Pole-Balancing



Objective: Apply forces to the cart such that pole does not fall over.

Failure: If pole falls, or cart runs off the track.

Task of pole-balancing seen as repeated attempts, episodes, during which it is balanced:

Reward: +1 for every time step without failure

 \Rightarrow expected return -> ∞ if successful balancing for ever.

Pole-balancing seen as a continuous task:

Reward: -1 on each failure, 0 otherwise.

=> discounted return related to $-\gamma^K$ ($\gamma \in [0,1]$), where K is the number of time steps before

Policies and Estimations: Value Functions

Try to estimate value-functions (of states, or state-action pairs) that estimate for an agent:

- 1. how good it is to be in a state or
- 2. how good it is to perform a given action in a given state

(1) The value function of a state s under a policy
$$\pi$$
 is defined as: $v_{\pi}(s) = E_{\pi}[G_t | S_t = s] = E_{\pi}[\sum_{k=0}^{\infty} \gamma^k R_{t+k+1} | S_t = s]$, for all $s \in S$

(2) The **expected return** starting from s, taking action a and further on following policy π is defined as:

$$q_{\pi}(s, a) = \mathbf{E}_{\pi}[\mathbf{G}_{t}|\mathbf{S}_{t} = s, \mathbf{A}_{t} = a]$$
 = $\mathbf{E}_{\pi}[\sum_{k=0}^{\infty} \gamma^{k} R_{t+k+1}|S_{t} = s, A_{t} = a]$

Reinforcement Learning (RL)

Goal:

• Learn an optimal policy π^* , where

$$\pi^* = argmax_{\pi}G_t, \quad \text{where } G_t = \sum_{k=0}^{T} \gamma^k R_{t+k+1}, \quad \gamma \in [0,1],$$
 and $R_{t+1} = R(s_t, a_t)$

Methods:

 Brute Force, Tabular Methods, Monte Carlo Methods, DNN for RL, Adversarial RL, etc. [1] L. Pinto, J. Davidson, R. Sukthankar, A. Gupta, Robust Adversarial Reinforcement Learning, March 2017.

Deep neural networks success in the field of Reinforcement Learning:

- Fast computations
- Fast Simulations
- Improved networks

But, most RL-based approaches fail to generalize, because:

- 1. gap between simulation and real world
- 2. policy learning in real world is hampered by data scarcity

RL Challenges for Real-world Policy Learning

The training of the agent's policy in the real-world:

- too expensive
- dangerous
- time-intensive
- \Rightarrow scarcity of data.
- ⇒ training often restricted to a limited set of scenarios, causing overfitting.
- \Rightarrow If the test scenario is different (e.g., different friction coefficient, different mass), the learned policy fails to generalize.

But a learned policy should be robust and generalize well for different scenarios.



RL in the Real World: use more robots



Fig. 1: Two robots learning a door opening task. We present a method that allows multiple robots to cooperatively learn a single policy with deep reinforcement learning.

From [2] Gu et al. , Nov. 2016.

Reinforcement Learning in simulation:

Facing the data scarcity in the real-world by

- · Learning a policy in a simulator
- Transfer learned policy to the real world

But:

environment and physics of the simulator are not the same as the real world.

=> Reality Gap

This reality gap often results in an unsuccessful transfer, if the learned policy isn't robust to modeling errors (Christiano et al., 2016; Rusu et al., 2016).

21

Robust Adversarial Reinforcement Learning (RARL)

Training of an agent in the presence of a destabilizing adversary

- Adversary can employ disturbances to the system
- Adversary is trained at the same time as the agent
- Adversary is reinforced: it learns an optimal destabilization policy.

Here policy learning can be formulated as a zero-sum, minimax objective function.


Minimax in zero-sum games: minimizing the opponent's maximum payoff. Here a zero-sum game is identical to:

- minimizing one's own maximum loss, and to
- maximizing one's own minimum gain
- Zero-sum game: gain and loss cancel each other out.

Experimental Environments

- InvertedPendulum
- HalfCheetah
- Swimmer
- Hopper
- Walker2d

https://gym.openai.com/



Unconstrained Scenarios: Challenges

In unconstrained scenarios:

- the space of possible disturbances could be larger than the space of possible actions
- => sampled trajectories for learning etc. even sparser

Challenges of unconstrained scenarios

Use adversaries for modeling disturbances:

- we do not want to and can not sample all possible disturbances
- we jointly train a second agent (the adversary)
- goal of adversary is to impede the original agent (the protagonist)
 - by applying destabilizing forces.
 - rewarded only for the failure of the protagonist
 - => the adversary learns to sample hard examples, disturbances that make original agent fail
 - => the protagonist learns a policy that is robust to any disturbances created by the adversary.

Challenges of unconstrained scenario



• Naïve: give adversary the same action space as the protagonist

• Like a driving student and driving instructor fighting for control of a dual-control car.

Proposal paper:

- exploit domain knowledge
- focus on the protagonist's weak points;
- give the adversary "super-powers"
- => it can affect the robot or environment in ways the protagonist cannot e.g. sudden changes in frictional coefficient, mass, etc.

Adversary with Domain Knowledge

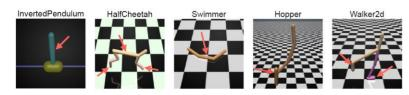


Figure 1. We evaluate RARL on a variety of OpenAI gym problems. The adversary learns to apply destabilizing forces on specific points (denoted by red arrows) on the system, encouraging the protagonist to learn a robust control policy. These policies also transfer better to new test environments, with different environments conditions and where the adversary may or may not be present.

Figure from [1].

27

Standard Reinforcement Learning (RL)

RL for continuous space Markov Decision Processes

(S, A, P, r, γ , s₀), where

S the set of continuous states

A the set of continuous actions

P: $S \times A \times S \rightarrow \mathbb{R}$ the transition probability

 $r: A \to \mathbb{R}$ the reward function

γ the discount factor

s₀ the initial state distribution

Standard Reinforcement Learning (RL)

• RL for continuous space Markov **Decision Processes**

(S, A, P, r, γ , s_0), where

S the set of continuous states A the set of continuous actions P: $S \times A \times S \rightarrow \mathbb{R}$ the transition probability $r: S \times A \rightarrow \mathbb{R}$ the reward function γ the discount factor s_o the initial state distribution

Batch policy algorithms [Williams 1992, Kakade 2002, Shulman 2015]:

Learning a stochastic policy:

 $\pi_{\mathsf{A}}: \mathsf{S} \times \mathsf{A} \to \mathbb{R}$ which maximizes $\sum_{t=0}^{T-1} \gamma^t r(s_t, a_t)$

the cumulative discounted reward

- Θ the parameters of the policy π .
- Policy π : probability taking action at given state st at time t

2 Player γ discounted zero-sum Markov Game

(Litman 1994, Perolat 2015)

• 2 Player continuous space Markov Decision Processes

```
(S, A_1, A_2, P, r, \gamma, s_0), where
```

S the set of continuous states

A₁ the set of continuous actions of Player 1

A₂ the set of continuous actions of Player 2

 $P: S \times A_1 \times A_2 \times S \rightarrow \mathbb{R}$ the transition probability

r: $S \times A_1 \times A_2 \to \mathbb{R}$ the reward function of both players

y the discount factor

so the initial state distribution

If Player 1 use strategy μ and Player 2 use strategy ϑ , then the reward function $r_{\mu\vartheta}$ is given by:

$$\mathbf{r}_{\mu,\vartheta} = E_{a^1 \sim \mu(.|S), \, a^2 \sim \vartheta(.|S)}[r(s,a^1,a^2)]$$

Player 1 tries maximizing while Player 2 minimizes the exp. cummulative $\,\gamma$ discounted reward $\,R^1$

$$R^{1*} = \min_{\nu} \max_{\mu} R^{1}(\mu, \nu) = \max_{\mu} \min_{\nu} R^{1}(\mu, \nu)$$

RALR Algorithm

The initial parameters for both players' policies are sampled from a random distribution.

Two phases

- 1. Learn the protagonist's policy while holding the adversary's policy fixed.
- 2. The protagonist's policy is held constant and the adversary's policy is learned. Repeat until convergence.

In each phase a *roll*-function is used sampling the N_{traj} trajectories in environment \mathcal{E} . \mathcal{E} contains the transition function P and reward functions r^{I} and r^{2}

```
Algorithm 1 RARL (proposed algorithm)

Input: Environment \mathcal{E}; Stochastic policies \mu and \nu (= θ in our notation)

Initialize: Learnable parameters \theta_0^\mu for \mu and \theta_0^\nu for \nu

for i=1,2,...N_{\text{iter}} do

\theta_i^\mu \leftarrow \theta_{i-1}^\mu
for j=1,2,...N_\mu do

\{(s_i^t, a_t^{1i}, a_t^{2i}, r_t^{1i}, r_t^{2i})\} \leftarrow \text{roll}(\mathcal{E}, \mu_{\theta_i^\mu}, \nu_{\theta_{i-1}^\nu}, N_{\text{traj}})
\theta_i^\mu \leftarrow \text{policyOptimizer}(\{(s_t^i, a_t^{1i}, r_t^{1i})\}, \mu, \theta_i^\mu)
end for
\theta_i^\nu \leftarrow \theta_{i-1}^\nu
for j=1,2,...N_\nu do
\{(s_t^i, a_t^{1i}, a_t^{2i}, r_t^{1i}, r_t^{2i})\} \leftarrow \text{roll}(\mathcal{E}, \mu_{\theta_i^\mu}, \nu_{\theta_i^\nu}, N_{\text{traj}})
\theta_i^\nu \leftarrow \theta_{i-1}^\nu
for j=1,2,...N_\nu do
\{(s_t^i, a_t^{1i}, a_t^{2i}, r_t^{1i}, r_t^{2i})\} \leftarrow \text{roll}(\mathcal{E}, \mu_{\theta_i^\mu}, \nu_{\theta_i^\nu}, N_{\text{traj}})
end for
end for
end for
Return: \theta_{N_{\text{low}}}^\mu, \theta_{N_{\text{low}}}^\nu
```

Experimental Setup

- Environments built using OpenAI gym's (Brockman et al., 2016).
- Control of environments with the MuJoCo physics simulator (Todorov et al., 2012).

RARL is built on top of rllab (Duan et al., 2016) Baseline: Trust Region Policy Optimization (TRPO) (Schulman et al., 2015)

For all the tasks and for both the protagonist and adversary, a policy network with two hidden layers with 64 neurons per layer is used.

RARL and the baseline are trained with

- · 100 iterations on InvertedPendulum
- 500 iterations on the other environments

Hyper-parameters of TRPO are selected by grid search.

InvertedPendulum

InvertedPendulum









- · State space 4D: position, velocity
- Protagonist: 1D forces; Adversary: 2D forces on center of pendulum

- State space 17D: joint angles and joint velocities, ...
- · Adversary: 6D actions with 2D forces

Swimmer

- · State space 8D: joint angles and joint velocities, ...
- · Adversary: 3D forces to center of

Hopper

- State space 11D: joint angles and joint velocities, ...
- Adversary: 2D force on foot

Walker2d

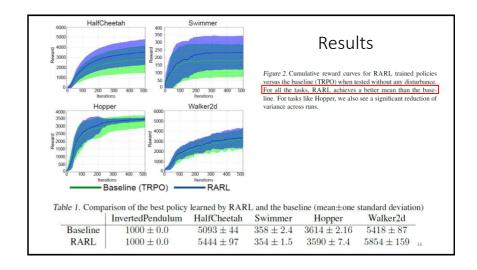
- · State space 17D: joint angles and joint velocities, ...
- Adversary: 4D actions with 2D forces on both

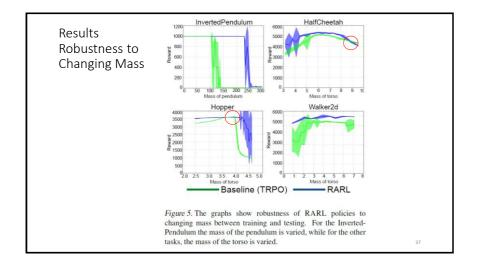
(c) (d) adversarial disturbance (c) (d) adversarial disturbance (d) adversarial disturbance adversarial disturbance Figure 8. Visualization of forces applied by the adversary on In-

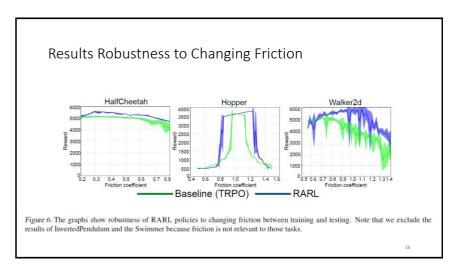
vertedPendulum. In (a) and (b) the cart is stationary, while in (c) per. On the left, the Hopper's foot is in the air while on the right

and (d) the cart is moving with a vertical pendulum.

the foot is interacting with the ground.







Conclusions Experiment Results

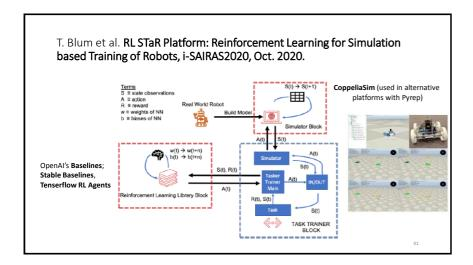
- 1. improves training stability
- 2. is robust to differences in training/test conditions
- 3. outperform the baseline even in the absence of the adversary

Discussion

- Results for completely simulated environments: how does it translate to the real world?
- Adversary can be very easily too powerful. How do you incorporate/ formulate the adversary's powers in your RARL model?
- Can you think of a good hybrid setup: part simulator, part the real thing. Have the adversary coming from/to the real world into the simulation...

...

Protagonist and a series and a



Very nice primer for RL to have a look at:

- https://spinningup.openai.com/en/latest/spinningup/rl_intro.html
- MuJoCo is a proprietary software that requires a license,
- There is a free trial and above that it is free for students.

References

- L. Pinto, J. Davidson, R. Sukthankar, A. Gupta, Robust Adversarial Reinforcement Learning, Proceedings of the 34th International Conference on Machine Learning, PMLR 70:2817-2826, 2017.
- S. Gu, E. Holly, T. Lillicrap, S. Levine, Deep Reinforcement Learning for Robotic Manipulation with Asynchronous Off-Policy Updates, arXiv:1610.00633v2 [cs.RO], October 2016.
- C. Finn, S. Levine, Deep Visual Forsight for Planning Robot Motion, arXiv:1610.00696, ICRA 2017, October 2016.
- L. Pinto, J. Davidson, A. Gupta, Supervision via Competition: Robot Adversaries for Learning Tasks, arXiv:1610.01685, ICRA 2017, October 2016.
- K. Bousmalis, N. Silberman, D. Dohan, D. Erhan, D. Krishnan, Unsupervised Pixel–Level Domain Adaptation with Generative Adversarial Networks, arXiv:1612.05424, CVPR 2017, December 2016.
- A. Banino et al., Vector-based navigation using grid-like representations in artificial agents, https://doi.org/10.1038/s41586-018-0102-6, Research Letter, Nature, 2018.
- 7. R. Borst, Robust self-balancing robot mimicking, Bachelor Thesis, August 2017

Algorithm	Description	Model	Policy	Action Space	State Space	Operator
Monte Carlo	Every visit to Monte Carlo	Model-Free	Off-policy	Discrete	Discrete	Sample-means
Q-learning	State-action-reward-state	Model-Free	Off-policy	Discrete	Discrete	Q-value
SARSA	State-action-reward-state-action	Model-Free	On-policy	Discrete	Discrete	Q-value
Q-learning - Lambda	State-action-reward-state with eligibility traces	Model-Free	Off-policy	Discrete	Discrete	Q-value
SARSA - Lambda	State-action-reward-state-action with eligibility traces	Model-Free	On-policy	Discrete	Discrete	Q-value
DQN	Deep Q Network	Model-Free	Off-policy	Discrete	Continuous	Q-value
DDPG	Deep Deterministic Policy Gradient	Model-Free	Off-policy	Continuous	Continuous	Q-value
A3C	Asynchronous Advantage Actor-Critic Algorithm	Model-Free	On-policy	Continuous	Continuous	Advantage
NAF	Q-Learning with Normalized Advantage Functions	Model-Free	Off-policy	Continuous	Continuous	Advantage
TRPO	Trust Region Policy Optimization	Model-Free	On-policy	Continuous	Continuous	Advantage
PPO	Proximal Policy Optimization	Model-Free	On-policy	Continuous	Continuous	Advantage
TD3	Twin Delayed Deep Deterministic Policy Gradient	Model-Free	Off-policy	Continuous	Continuous	Q-value
SAC	Soft Actor-Critic	Model-Free	Off-policy	Continuous	Continuous	Advantage