Information Systems in the Life Sciences

PERP GeneChip data warehouse; Implementation of a dynamic time series query tool with graphical interface

by Srećko Sužnjević

Overview

- General
- PERP GeneChip data warehouse
- Affymetrix related information
- Focus on one of the tools: Single Gene Query Tool (SQLT)

General

DNA databases have relatively low dimensionality Genome is a linear code

RNA expression and protein databases need to be able to handle very high dimensional data

Time, tissue, cell type and genes are interrelated variables

RNA & Microarrays

- RNA can be analyzed by Microarray expressions.
- Microarray expression have a high dimensionality of profile data.
- There is currently with no standard experimental platform.
- This complicated the development of web-accessible databases and analytical tools needed for RNA research.

Public Expression Profiling Resource

- PEPR == Public Expression Profiling Resource
- PEPR provides centralized Affymetrix expression profiling data to the public research community
- There is no need for the public resaercher to have their own Affymetrix software to use PEPR datbase
- PERP claims to be the largest public resource having quality control and standard operating procedures (QC/SOP).
- All future implementations will include these QC/SOP criteria
- Currently there are 1426 profiles available to the public

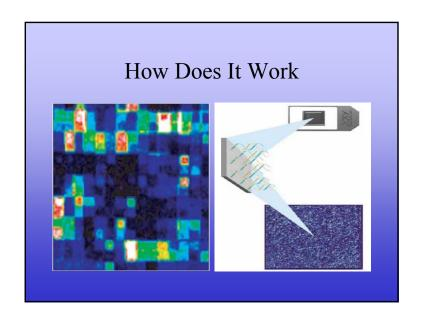
Tools from PEPR

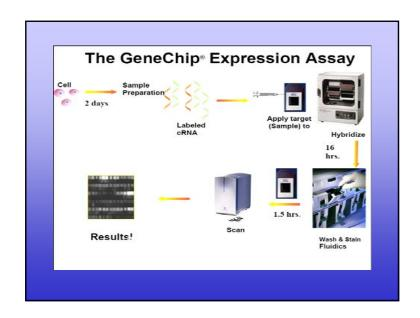
- Oracle based web solutions:
 - Single Gene Query Tool
 - PEPR project/file search.

 Goal: To query PEPR for all profiles matching the desired queries.
 - Functional Clusters
 Goal: To provide rapid download of data within a "project"
 - Export of Microarray profile data
- Back end solutions:
 - Direct deposit of data to NBCI GEO database Goal: To provide automated link to move profile data to GEO

Affymetrix

- Commercial firm for delivering GeneChips
- Products of Affymetrix : GeneChip Arrays, Assays & Reagents, Instruments and Software
- Microarray Suite (MAS 5.0)





Single Gene Query Tool

- SGQT == Single Gene Query Tool
- Currently implemented for time series only
- Goals is to provide:
 - dynamic queries
 - any gene in the genome
 - graphical visualizations
 - spreadsheet downloads

How does the public SGQT work functionally

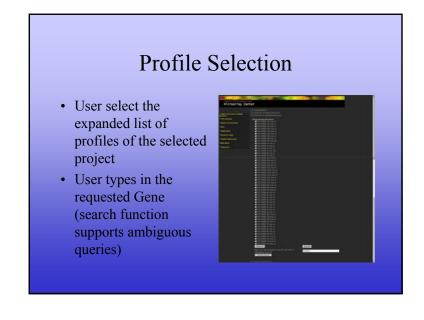
- Simple project query interface.
- Gene search function supporting ambiguous queries
- Graphical visualization showing all replicates
- Average generated on the fly
- Mouse-over information for each replicate and average
- · Access to additional database resources with a mouse click
- Able to download all data in the graph for Spreadsheet use

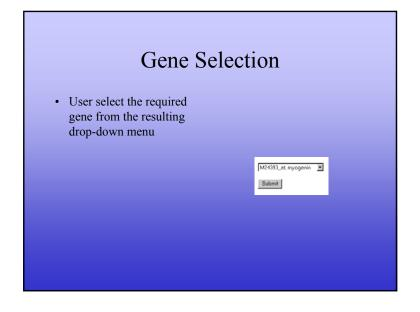
Access

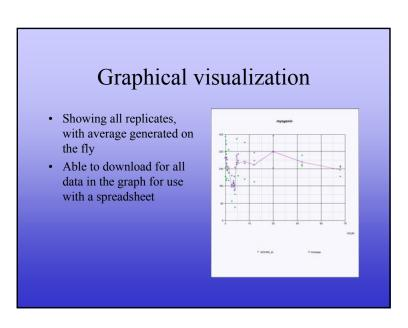
- Trough URL or using the menu from the main web site "Data" "Search" "Single Gene Query Tool"
- User selects species and "time series"











Mouse-over for each replicate and average, showing data associated with that data point

Clickable data points for access to additional database resources for the gene under study Gene Name: myoganin Unigene: Rn. 9465 Genbank: M24392 Leousthri: 20148 Affymetrix: M24393_at Download the original dataset: POA.RMM-Ch. 4aA-12

Conclusion

- User needs skills in microarray experiments to use all the available tooling
- SGQT is usable without experience in interpretation of microarray data
- Some of the tools are in the background
- PERP is trying to have reliable project/data using QC/SOP available for the public

Questions?

The End.

References

Websites used:

- www.affymetrix.com
- microarray.cnmcresearch.org

Additional documentation used:

- pepr2004nar.pdf

Images used from Affymetrix (Must be used according to the licensee agreement):

- an_actual_array_image.pdf
- chip_probes_output.pdf
- gene_expression_assay.pdf